

### Teacher:


Mrs. Warfield



### Quilt Design

Design your own quilt using state of the art quilt design software.









Apply artistic expression to a sewing project by designing your own quilt and choosing your own fabrics.

## **Fabric Art**





Utilize computerized sewing machine to include embroidery design on your quilt.







### Utilize special quilting tools to aide in quilt construction.



### Quilting in Action











#### Learn valuable handsewing skills to finish your quilt.

Enjoy the process of seeing your quilt take shape with each piece of fabric that you sew together.







# Fabric Art-join the fun!





## Fabric Art-join the fun!

